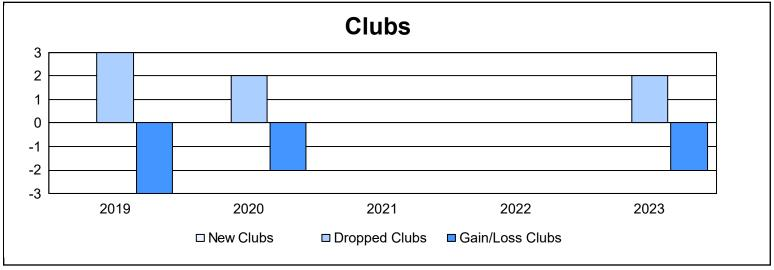
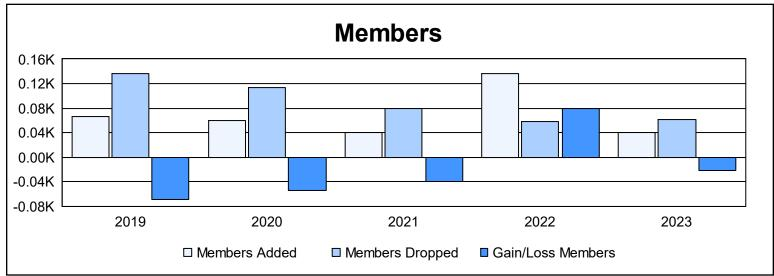
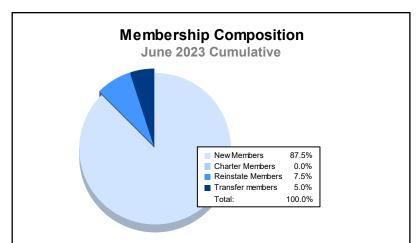
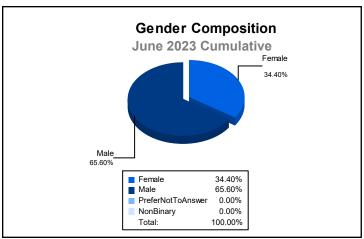
District 11 C1 As of June 2023 Cumulative

Year	New Clubs	Dropped Clubs	Gain/ Loss Clubs	New Members	Charter Members	Reinstate Members	Transfer Members	Total Member Added	Total Members Dropped	Gain/ Loss Members
2018-2019	0	3	-3	57	1	3	6	67	136	-69
2019-2020	0	2	-2	49	0	7	3	59	113	-54
2020-2021	0	0	0	30	0	8	2	40	80	-40
2021-2022	0	0	0	135	0	2	0	137	58	79
2022-2023	0	2	-2	35	0	3	2	40	62	-22
Average	0	1	-1	61	0	5	3	69	90	-21









MBR0065 Page 2 of 2 5/10/2024 0:27:33PM